

## The 10 GW Solution To Saudi Arabia's Energy Problems

## Ahmad Faruqui August 2011

Copyright © 2011 The Brattle Group, Inc.

www.brattle.com

Antitrust/Competition Commercial Damages Environmental Litigation and Regulation Forensic Economics Intellectual Property International Arbitration International Trade Product Liability Regulatory Finance and Accounting Risk Management Securities Tax Utility Regulatory Policy and Ratemaking Valuation Electric Power Financial Institutions Natural Gas Petroleum Pharmaceuticals, Medical Devices, and Biotechnology Telecommunications and Media Transportation

# The Kingdom of Saudi Arabia (KSA) faces significant challenges in meeting its future electricity needs

#### Problems

- Rapid peak demand growth (6% per year)
- Capital-intensive grid expansion (SR 20 to 40 billion per year)
- Low resource utilization
- Mandatory load curtailment / blackouts in the summer
- Lost revenue when oil is sold to electric utilities at a substantial loss

#### **Drivers of load growth**

- Very hot climate
- Artificially low electricity rates
- Low consumer awareness of energy efficiency
- Ineffective enforcement of efficiency standards

## Almost all of these problems can be addressed through the systematic application of Demand-Side Management (DSM)

## DSM will provide several benefits to the KSA

- Free-up capital investment that would otherwise be tied up in peaking generation plants for other productive uses in the Kingdom
- Free-up oil that is currently sold to the electric utilities at a significant discount to be exported, yielding higher revenues that can be used to promote economic development in the Kingdom
- Reduce greenhouse gas emissions and improve the health of Saudi citizens, today and in the future
- Allow for complementary development of renewable energy sources and integration of customer-side activities with the anticipated roll-out of the smart grid



### A phased approach to DSM is called for

- As a first step, we recommend the KSA launch five DSM programs starting next year
  - These programs should focus on the largest end use of energy (i.e., space cooling)
  - They should be designed to reduce energy use, peak demand and improve system load factor

#### • As a second step, pilot and test other programs in the years to come

- New pricing mechanisms (i.e., TOU, dynamic pricing)
- New innovative technologies (i.e., PCTs, auto DR, water pumping, A/C retro-commissioning)
- New information delivery mechanisms (i.e., in-home displays, web portals)



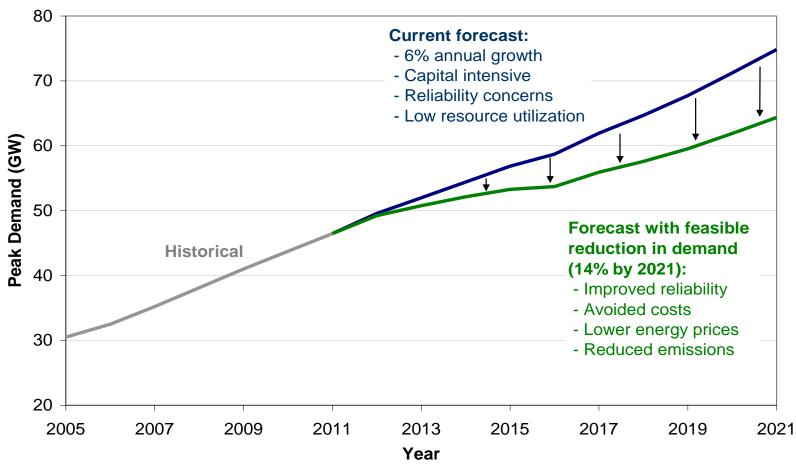
### The five programs to launch in the next year

The DSM Plan	Description
EE Programs (Voluntary)	
1 Efficient Cooling	Encourage and assist customers in existing facilities to improve air-conditioning EE through incentives for replacement of a/c units
2 New Buildings Efficiency	Designed to accelerate the incorporation of EE in the design, construction, and operation of new, renovated or reconstructed homes and buildings in the KSA (mainly from insulation and a/c efficiency)
LM/DR Programs (Voluntary)	
3 Direct Load Control	A/C compressors are remotely cycled or shut down during times of high demand in return for incentive payments to participants (commercial, government and large residential sectors)
4 Interruptible Tariffs	Offer lower year-round rate in exchange for agreeing to reduce load to pre-specified level during a limited number of hours per year; Financial penalties for non-compliance (commercial and industrial sectors)
5 Curtailable Load Management	Customers receive a payment for each kilowatt of measured and verified demand reduction that they provide during load curtailment events (industrial sector only)



## The five program DSM Plan will allow the KSA to manage unsustainable trends in peak demand growth

#### **KSA System Peak Demand**

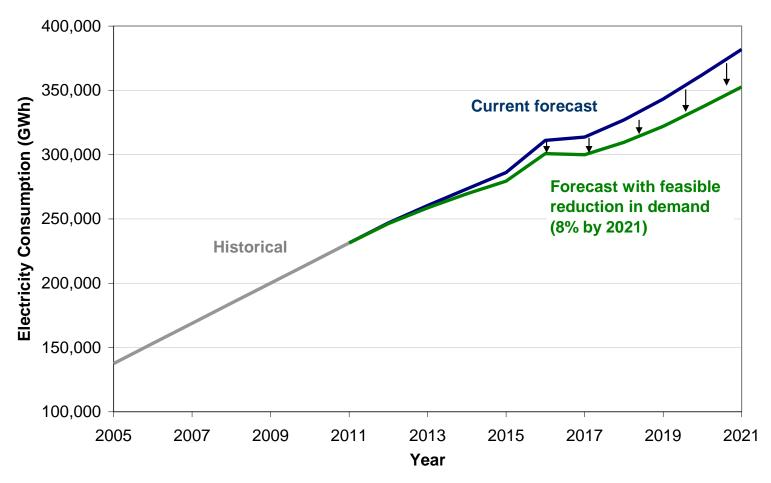


Note: "Current forecast" projection provided by ECRA



# It will also help to reduce unsustainable growth in electricity consumption

#### **KSA Electricity Consumption**



Note: "Current forecast" projection provided by ECRA. "Historical" extrapolated based on implied growth rate



### **Reduce Growth in Peak Demand**

- 10.5 GW reduction in projected 2021 system peak, representing 14% of system peak
- Reduction of growth in peak demand between now and 2021 by 37%

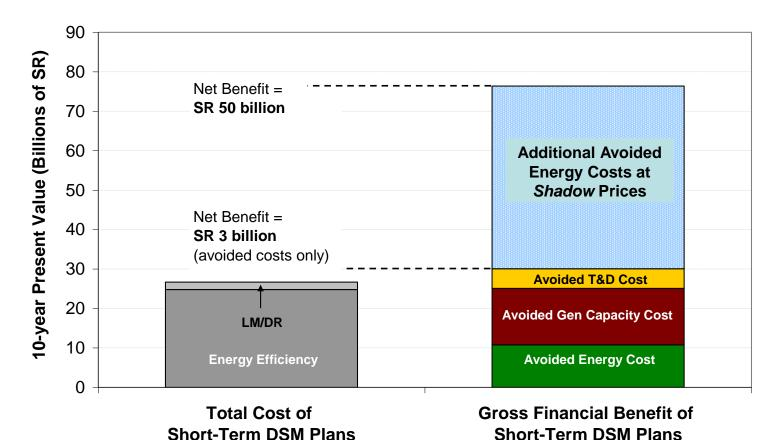
## **Reduce Growth in Energy Consumption**

- 29,000 GWh reduction in projected 2021 consumption, representing 8% of annual consumption in that year
- 129,000 GWh cumulative reduction by 2021
- Reduction of growth in consumption between now and 2021 by 19%



## DSM can yield significant net benefits to Saudi society over the next decade

#### **Costs and Benefits of Recommended DSM Programs**



Note: Shadow prices are a conservative approximation of energy prices based on near-market price of oil used for electric generation, provided by Ministry of Petroleum and Minerals





### We recommend a multi-track approach to DSM

- Firstly, targeted energy awareness messages will be developed, leading to changes in customer behavior, e.g.:
  - Lower your energy bills
  - Cleaner air is good for your health
  - Being "green" is good and virtuous
  - Make the best use of the Kingdom's precious natural resources
  - Invest in the future of your children and grand children
  - Do better in per capita energy consumption than your neighbors and with countries at similar levels of economic development
- Secondly, financial incentives will be used to bring about technological change by encouraging customers to buy efficient appliances and buildings
- Thirdly, in the long-term, raising electricity prices to reflect actual costs would turn DSM into a sustainable activity





## The DSM Plan has significant benefits, but will require a large commitment of resources

#### **KSA's DSM Plan Summary Statistics**

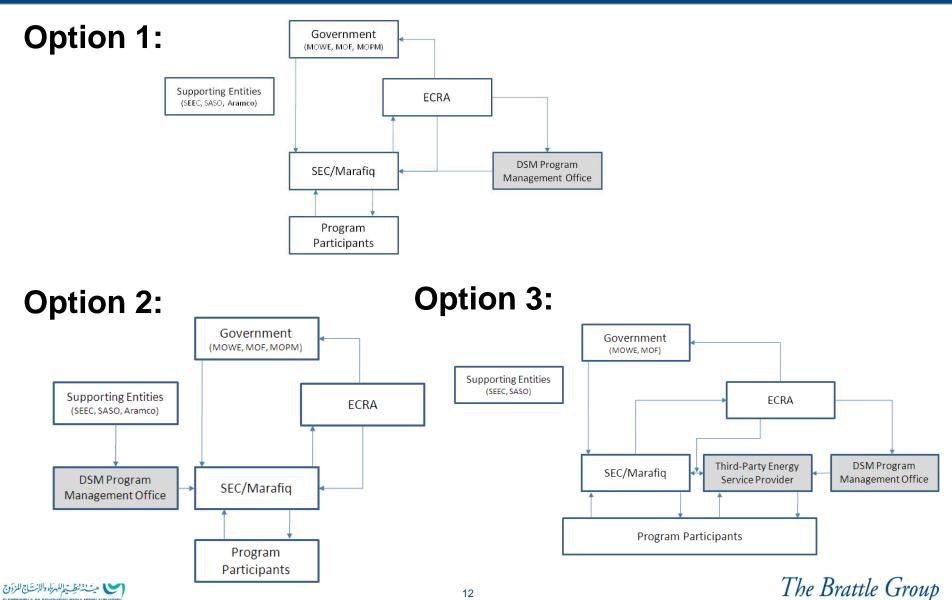
Total of Five DSM Programs	2012	2016	2021	Total (2012-2021)		
Cumulative Participants or Installations*						
EE	363,000	6,285,000	17,337,000	17,337,000		
LM/DR	21,000	262,000	348,000	348,000		
Annual Benefits						
Energy (GWh)	500	10,200 (3.5%)	29,200 (7.6%)	129,000		
Peak (MW)	330	5,100 (8.5%)	10,500 (14.0%)	10,500		
CO2 (000 tonnes)	165	3,000	8,600	38,400		
Annual Budget (million SR)						
Total (incentive + admin)	770	5,750	4,150	37,400		

\* The number of EE installations is greater than the number of EE participants; for example, one participant in the New Construction Efficiency program could have a high efficiency air-conditioner, wall and ceiling insulation, and high efficiency windows – these would represent four distinct installations in this table



The Brattle Group

## **Organizing for DSM**



### Why has DSM not happened already?

- The responsibility for DSM is scattered across a number of entities (MOWE, SEC, SEEC, SASO, ECRA, Municipalities)
- There is no over-arching law or decree on energy efficiency
- There is a lack of DSM project management, supervision and execution skills
- There is no overall program with targets and measures
- There is an over-emphasis on continued studies / research, and little action



Key decisions are now needed to move forward...

- DSM Leader?
- Organization Structure?
- Funding?
- Targets?
- Detailed Program Plans?





### Implementation Plan Overview – 2011 to 2021

	YEAR	20	11	2012		2013	2014	2014	2016	2017	2018	2019	2020	2021		
	QUARTER	3	4	1	2	3	4	20	20	20	20	20	20	20	20	20
	rt-Term Activities:															
1:	Secure program approvals, organizational structures and funding sources															
2:	Develop detailed program plans															
3:	Develop minimum equipment efficiency standards															
4:	Issue tenders and select third- party implementation contractors															
5:	Frame program delivery strategies															
6:	Launch LM/DR & EE programs															
Long	g-Term Activities:															
1:								*	<b>♦</b>	•	•	•	•	•	•	•
2:	Conduct process and impact evaluation studies															

